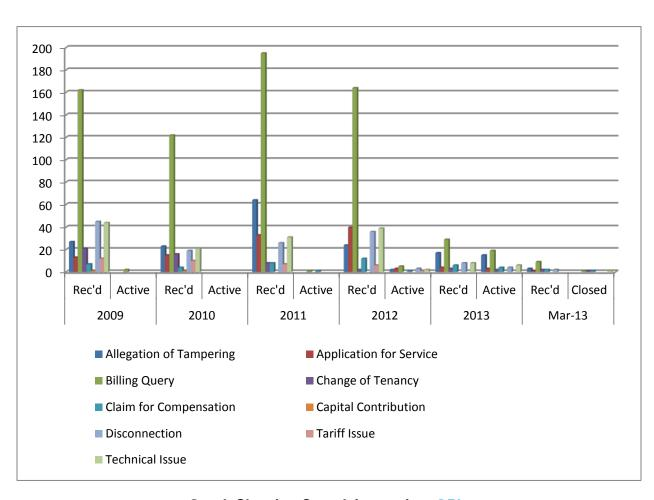
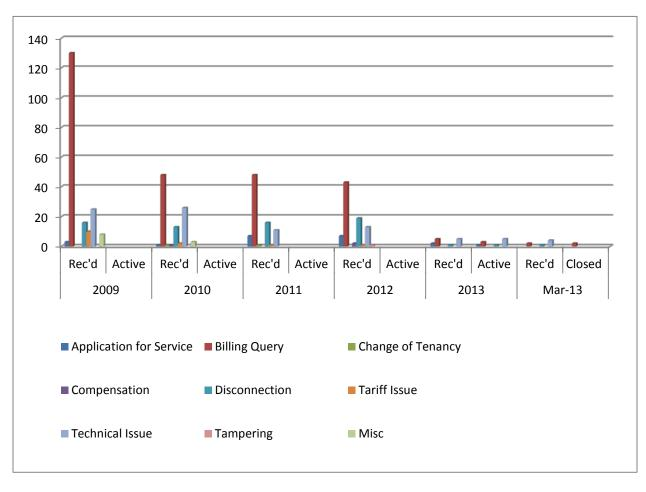
Complaint against GPL

Complaint Category	2009		2010		2011		2012		2013		Mar-13	
Complaint Category	Rec'd	Active	+	Closed								
Allegation of Tampering	27		23		64		24	2	17	15	3	
Application for Service	13		15		33		40	3	4	3	1	
Billing Query	162	2	122		195	1	164	5	29	19	9	1
Change of Tenancy	21		16		8		2		3	2	2	1
Claim for Compensation	7		4		8	1	12	1	6	4	2	1
Capital Contribution	1		1									
Disconnection	45		19		26		36	3	8	4	2	
Tariff Issue	12		10		7		6	1				
Technical Issue	44		21		31		39	2	8	6		1
TOTAL	332	2	231		372	2	323	17	75	53	19	4



Graph Showing Complains against GPL

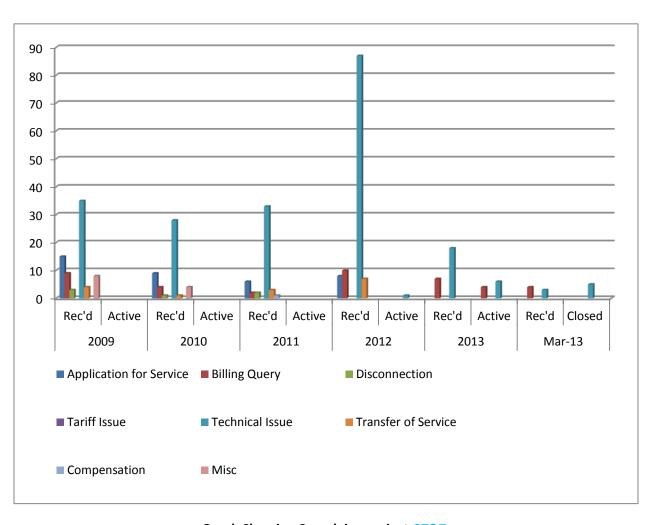
Complaint against GWI												
Complaint Category	2009		2010		2011		2012		2013		Mar-13	
Complaint Category	Rec'd	Active	Rec'd	Closed								
Application for Service	3		1		7		7		2	1		
Billing Query	130		48		48		43		5	3	2	2
Change of Tenancy			1		1							
Compensation			1				2					
Disconnection	16		13		16		19		1	1	1	
Tariff Issue	10		2		1		1					
Technical Issue	25		26		11		13		5	5	4	
Tampering							1					
Misc	8		3									
TOTAL	192		95		84		86		13	10	7	2



Graph Showing Complains against GWI

Complaint against GTT

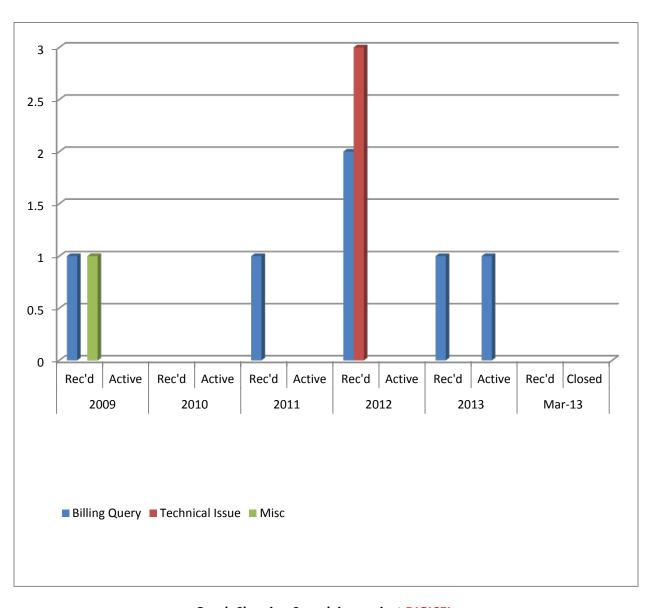
Complaint Category	2009		2010		2011		2012		2013		Mar-13	
Complaint Category	Rec'd	Active	Ma Rec'd 4 3	Closed								
Application for Service	15		9		6		8					
Billing Query	9		4		2		10		7	4	4	
Disconnection	3		1		2							
Tariff Issue												
Technical Issue	35		28		33		87	1	18	6	3	5
Transfer of Service	4		1		3		7					
Compensation					1							
Misc	8		4									
TOTAL	74		47		47		112	1	25	10	7	5



Graph Showing Complains against GT&T

Complaint against Digicel

Complaint Category	2009		2010		2011		2012		2013		Mar-13	
Complaint Category	Rec'd	Active	Rec'd	Closed								
Billing Query	1				1		2		1	1		
Technical Issue							3					
Misc	1											
TOTAL	2				1		5		1	1		



Graph Showing Complains against DIGICEL

Total Complaints Received

Litilities	2	2009		2010		2011		2012		2013		Mar-13	
Utilities	Rec'd	Active	e Rec'd	Closed									
GPL	332	2	231		372	2	323	17	75	53	19	4	
GWI	192		95		84		86		13	10	7	2	
GTT	74		47		47		112	1	25	10	7	5	
DIGICEL	2				1		5		1	1			
TOTAL	600	2	373		504	2	526	18	114	74	33	11	

